

Annual Report and Audited Financial Statements for the year ended 30 June 2024



Annual Report and Audited Financial Statements for the year ended 30 June 2024

| Contents | Page |
|---|------|
| General Information | 3 |
| Investment Manager's Report | 4 |
| Directors' Report | 8 |
| Independent Auditor's Report | 10 |
| Custodian's Report | 13 |
| Supplementary Information | 14 |
| Portfolio Statement | 15 |
| Statement of Financial Position | 16 |
| Statement of Comprehensive Income | 17 |
| Statement of Cash Flows | 18 |
| Statement of Changes in Net Assets Attributable to Holders of Participating Redeemable Shares | 19 |
| Notes to the Financial Statements | 20 |



Annual Report and Audited Financial Statements for the year ended 30 June 2024

General Information

Address and Registered Office

PO Box 255

Trafalgar Court, Les Banques St Peter Port, Guernsey

GY13QL

Channel Islands

Investment Manager

Momentum Global Investment Management Limited

The Rex Building 62 Queen Street

London EC4R 1EB

United Kingdom

Distribution Partner

Vickers & Peters Financial Planning 2nd Floor, 1 Melrose Boulevard

Melrose Arch

2196

South Africa

Manager

Momentum Wealth International Limited

La Plaiderie House

La Plaiderie

St Peter Port, Guernsey

GY1 1WF

Channel Islands

Custodian

Northern Trust (Guernsey) Limited

PO Box 71

Trafalgar Court

Les Banques

St Peter Port, Guernsey

GY1 3DA

Channel Islands

Directors of the Incorporated Cell

Robert Alastair Rhodes

Roxanne Power

Marie Curutchet

Ray Mhere

Andrew Hardy (appointed 15 December 2023)

Ferdinand van Heerden (resigned 1 December 2023)

Administrator, Registrar & Secretary

Northern Trust International Fund Administration

Services (Guernsey) Limited

PO Box 255

Trafalgar Court

Les Banques

St Peter Port, Guernsey

GY13QL

Channel Islands

Legal Advisor

Carey Olsen

Carey House

Les Banques

St Peter Port, Guernsey

GY1 4BZ

Channel Islands

Independent Auditor

Ernst & Young LLP

PO Box 9

Royal Chambers

St Julian's Avenue

St Peter Port, Guernsey

GY1 4AF

Channel Islands

Sub-Investment Manager

Ampersand Asset Management (Pty) Limited

2nd Floor, 1 Melrose Boulevard

Melrose Arch

2196

South Africa

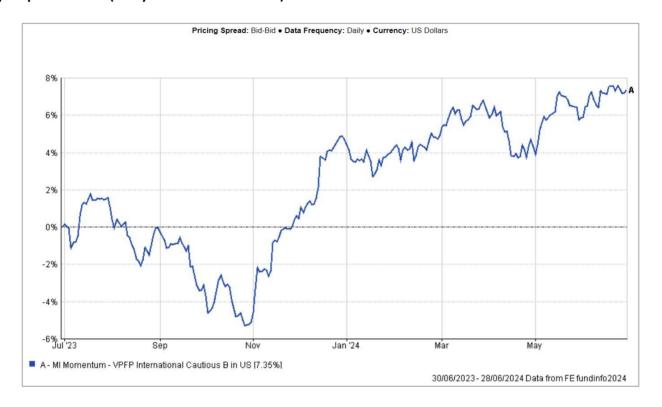


Annual Report and Audited Financial Statements for the year ended 30 June 2024

Investment Manager's Report

VPFP International Cautious Fund – Annual Commentary as at 30 June 2024

Full year performance (1 July 2023 to 30 June 2024)



Performance Data Source: Profile Data 30 June 2024 (USD)

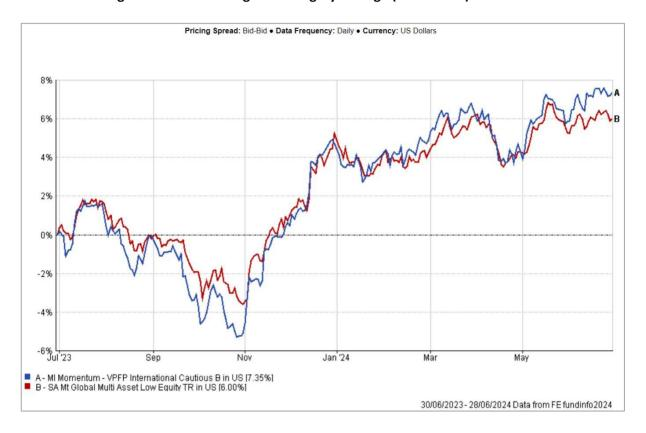
Over the last year ending 30 June 2024, the VPFP International Cautious Fund delivered a USD return of 7.35%.



Annual Report and Audited Financial Statements for the year ended 30 June 2024

Investment Manager's Report (continued)

Performance measured against South African global category average (Benchmark)



Performance Data Source: Profile Data 30 June 2024 (USD)

The VPFP International Cautious Fund (the "Fund") comfortably outperformed its benchmark over the last year. The portfolio uses a strategic asset allocation methodology, which in our view is the optimal strategy that will enable the Fund to achieve its performance objective in future. The Fund is managed according to a strategic asset allocation strategy because we believe that active management and tactical asset allocation tend to detract from rather than enhance performance over time.

In order to reduce tracking error (with the exception of global government bonds) the portfolio is built using index tracking mutual funds and ETFs. We are confident that using this strategy will eventually produce better absolute returns.

Significant events and trends impacting performance in the financial year

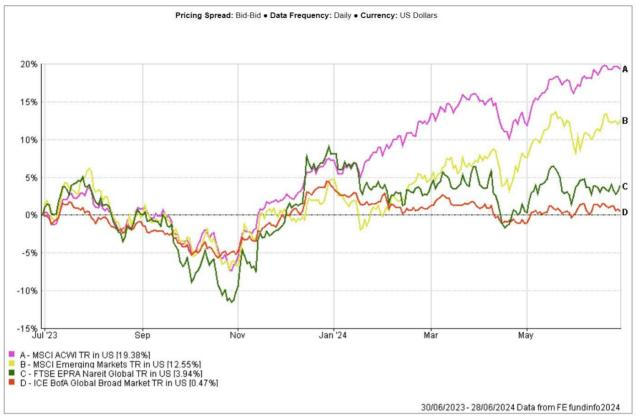
With inflation still being at record high levels, global markets continued to struggle to gain momentum during the second half of 2023. The effect of the Russian invasion of Ukraine was still being felt and then an armed conflict followed between Hamas and Israel in October 2023.

At the beginning of 2024, political uncertainty began to fade in certain key emerging markets which led to an increase in optimism seen by international investors. In addition to this, Artificial Intelligence (AI) also started to dominate headlines, which led to a significant recovery in the equity markets.

Annual Report and Audited Financial Statements for the year ended 30 June 2024

Investment Manager's Report (continued)

Significant events and trends impacting performance in the financial year (continued)



Performance Data Source: Profile Data 30 June 2024 (USD)

Performance KEY:

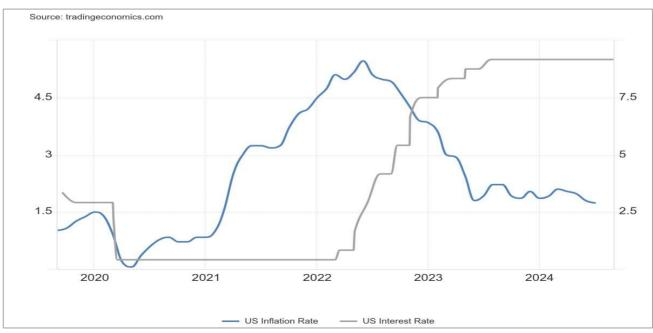
MSCI ACWI = Global Equity

MSCI Emerging Markets = Emerging Equity

FTSE EPRA Nareit = Global Property

FTSE World Government Bond = Global Bonds

In terms of central bank activity, there has been a sharp deterioration in the US labour market, which is increasing the likelihood of the Federal Reserve to start cutting interest rates in the near future. Inflation is moving sustainably toward the 2% target. The only question now is "has this already been priced into the market"?



Data Source: Trading Economics Sep 2024



Annual Report and Audited Financial Statements for the year ended 30 June 2024

Investment Manager's Report (continued)

Geopolitical tensions & risk

Geopolitical risks have the potential to impact the outlook on the global economy, influencing a number of factors like growth, inflation, financial markets, and supply chains. Wars like the one between Israel and Hamas and Russia and Ukraine exacerbate instability in the area and impact food and energy security, increasing the prices thereof and ultimately leading to increased inflation rates. The relationship between the US and China could have an effect on increased tariff costs, while governments in Asia-Pacific are putting plans into place to secure access to critical minerals.

Outlook for 2025

The outlook for the global recovery is forecast to be steady but slow and will differ by region. Global inflation will most likely decline steadily, with advanced economies returning to their inflation targets sooner than emerging market and developing economies. We will continue to manage our clients' money by spending our time and research focusing on facts, managing risk and adhering to our process.



Annual Report and Audited Financial Statements for the year ended 30 June 2024

Directors' Report

The Directors present their annual report together with the audited financial statements of VPFP International Cautious Fund IC Limited (the "Incorporated Cell" or the "Cell") for the year ended 30 June 2024.

Principal activities

The Cell with company number 50897 is a Guernsey registered, Limited Liability Incorporated Cell of Momentum Mutual Fund ICC Limited (the "Company"). The activities and objectives of the Cell can be found in note 1 on page 20.

Going concern

The Directors have made an assessment of going concern including consideration of geo-political issues on the Cell. Refer to note 2 for the detailed disclosure.

Directors

The Directors of the Cell during the year and at the date of this report are set out on page 3.

Directors' interests

None of the Directors who held office during the year and at the date of this report had any disclosable interests in the shares of the Incorporated Cell.

Directors' responsibilities

The Directors are responsible for preparing the financial statements for each financial year, which give a true and fair view, in accordance with applicable Guernsey law and International Financial Reporting Standards, of the state of affairs of the Incorporated Cell and of the profit or loss of the Cell for that period. In preparing these financial statements the Directors are required to:

- select suitable accounting policies and then apply them consistently;
- make judgements and estimates that are reasonable and prudent;
- state whether applicable accounting standards have been followed, subject to any material departures disclosed and explained in the financial statements; and
- prepare the financial statements on the going concern basis, unless it is inappropriate to presume that the Incorporated Cell will continue in business.

The Directors confirm that they have complied with the above requirements in preparing the financial statements.

The Directors are responsible for keeping proper accounting records which disclose with reasonable accuracy at any time the financial position of the Incorporated Cell and enable them to ensure that the financial statements comply with The Companies (Guernsey) Law, 2008 and The Protection of Investors (Bailiwick of Guernsey) Law, 2020. They are also responsible for safeguarding the assets of the Incorporated Cell and hence, for taking reasonable steps for the prevention and detection of fraud and other irregularities.

So far as each Director is aware, there is no relevant audit information of which the Incorporated Cell's auditor is unaware and each Director has taken all the steps they ought to have as a Director to make themselves aware of any relevant audit information and to establish that the Incorporated Cell's auditor is aware of that information.

The Board of Directors confirms that, throughout the period covered by the financial statements, the Cell complied with the Code of Corporate Governance issued by the Guernsey Financial Services Commission, to the extent it was applicable based upon its legal and operating structure and its nature, scale and complexity.

The annual report together with the audited financial statements of the Incorporated Cell are published on the Manager's website. The Manager is responsible for the maintenance and integrity of the website; the work carried out by the auditor does not involve consideration of these matters and, accordingly, the auditor accepts no responsibility for any changes that may occur to the financial statements after they are initially presented on the website. The Directors appreciate there is uncertainty regarding legal requirements of information published on the internet as it is accessible in many countries and legislation in Guernsey governing the preparation and dissemination of financial statements may differ from legislation in other jurisdictions.



Annual Report and Audited Financial Statements for the year ended 30 June 2024

Directors' Report (continued)

Independent auditor

A rule was issued by the Independent Regulatory Auditors in South Africa (IRBA), which prescribed mandatory audit firm rotation. The Board of Momentum Group Limited ("MGL"), formerly Momentum Metropolitan Holdings Limited approved the appointment of a joint external auditor for the 2025 financial year. Shareholders of MGL will be informed of the new firm of external auditors once all regulatory approvals have been obtained. The change of external audit firm will be tabled for approval by the shareholders at the MGL's next annual general meeting.

As a subsidiary of MGL, the Directors of the Cell anticipate that Ernst & Young LLP will tender their resignation and the Directors will seek to appoint a new audit firm in line with the wider group.

Marie Curutchet

Director

2 December 2024

Robert Rhodes

Director



Annual Report and Audited Financial Statements for the year ended 30 June 2024

Independent Auditor's Report to the Members of VPFP International Cautious Fund IC Limited

Opinion

We have audited the financial statements of VPFP International Cautious Fund IC Limited (the "Incorporated Cell") for the year ended 30 June 2024 which comprise the Statement of Financial Position, the Statement of Comprehensive Income, the Statement of Cash Flows, the Statement of Changes in Net Assets Attributable to Holders of Participating Redeemable Shares, and the related notes 1 to 16, including material accounting policy information. The financial reporting framework that has been applied in their preparation is applicable law and International Financial Reporting Standards.

In our opinion, the financial statements:

- give a true and fair view of the state of the Incorporated Cell's affairs as at 30 June 2024 and of its profit for the year then ended;
- have been properly prepared in accordance with International Financial Reporting Standards; and
- have been properly prepared in accordance with the requirements of The Companies (Guernsey) Law, 2008 and The Protection of Investors (Bailiwick of Guernsey) Law, 2020.

Basis for opinion

We conducted our audit in accordance with International Standards on Auditing (UK) (ISAs (UK)) and applicable law. Our responsibilities under those standards are further described in the Auditor's responsibilities for the audit of the financial statements section of our report. We are independent of the Incorporated Cell in accordance with the ethical requirements that are relevant to our audit of the financial statements, including the UK FRC's Ethical Standard, and we have fulfilled our other ethical responsibilities in accordance with these requirements.

We believe that the audit evidence we have obtained is sufficient and appropriate to provide a basis for our opinion.

Conclusions relating to going concern

In auditing the financial statements, we have concluded that the directors' use of the going concern basis of accounting in the preparation of the financial statements is appropriate.

Based on the work we have performed, we have not identified any material uncertainties relating to events or conditions that, individually or collectively, may cast significant doubt on the Incorporated Cell's ability to continue as a going concern for the period to 31 December 2025.

Our responsibilities and the responsibilities of the directors with respect to going concern are described in the relevant sections of this report. However, because not all future events or conditions can be predicted, this statement is not a guarantee as to the Incorporated Cell's ability to continue as a going concern.

Other information

The other information comprises the information included in the annual report other than the financial statements and our auditor's report thereon. The directors are responsible for the other information contained within the annual report.

Our opinion on the financial statements does not cover the other information and, except to the extent otherwise explicitly stated in this report, we do not express any form of assurance conclusion thereon.

Our responsibility is to read the other information and, in doing so, consider whether the other information is materially inconsistent with the financial statements or our knowledge obtained in the course of the audit or otherwise appears to be materially misstated. If we identify such material inconsistencies or apparent material misstatements, we are required to determine whether this gives rise to a material misstatement in the financial statements themselves. If, based on the work we have performed, we conclude that there is a material misstatement of the other information, we are required to report that fact.

We have nothing to report in this regard.



Annual Report and Audited Financial Statements for the year ended 30 June 2024

Independent Auditor's Report to the Members of VPFP International Cautious Fund IC Limited (continued)

Matters on which we are required to report by exception

We have nothing to report in respect of the following matters in relation to which The Companies (Guernsey) Law, 2008 requires us to report to you if, in our opinion:

- proper accounting records have not been kept by the Incorporated Cell; or
- the financial statements are not in agreement with the Incorporated Cell's accounting records and returns; or
- we have not received all the information and explanations we require for our audit.

Responsibilities of directors

As explained more fully in the directors' responsibilities statement set out on page 8, the directors are responsible for the preparation of the financial statements and for being satisfied that they give a true and fair view, and for such internal control as the directors determine is necessary to enable the preparation of financial statements that are free from material misstatement, whether due to fraud or error.

In preparing the financial statements, the directors are responsible for assessing the Incorporated Cell's ability to continue as a going concern, disclosing, as applicable, matters related to going concern and using the going concern basis of accounting unless the directors either intend to liquidate the Incorporated Cell or to cease operations, or have no realistic alternative but to do so.

Auditor's responsibilities for the audit of the financial statements

Our objectives are to obtain reasonable assurance about whether the financial statements as a whole are free from material misstatement, whether due to fraud or error, and to issue an auditor's report that includes our opinion. Reasonable assurance is a high level of assurance but is not a guarantee that an audit conducted in accordance with ISAs (UK) will always detect a material misstatement when it exists. Misstatements can arise from fraud or error and are considered material if, individually or in the aggregate, they could reasonably be expected to influence the economic decisions of users taken on the basis of these financial statements.

Explanation as to what extent the audit was considered capable of detecting irregularities, including fraud

Irregularities, including fraud, are instances of non-compliance with laws and regulations. We design procedures in line with our responsibilities, outlined above, to detect irregularities, including fraud. The risk of not detecting a material misstatement due to fraud is higher than the risk of not detecting one resulting from error, as fraud may involve deliberate concealment by, for example, forgery or intentional misrepresentations, or through collusion. The extent to which our procedures are capable of detecting irregularities, including fraud is detailed below. However, the primary responsibility for the prevention and detection of fraud rests with both those charged with governance of the entity and management.

- We obtained an understanding of the legal and regulatory frameworks that are applicable to the Incorporated Cell
 and determined that the most significant are those that relate to the reporting framework (International Financial
 Reporting Standards, The Companies (Guernsey) Law, 2008 and the Protection of Investors (Bailiwick of Guernsey)
 Law, 2020);
- We understood how the Incorporated Cell is complying with those frameworks by making enquiries of management
 and those responsible for compliance matters and corroborated this by reviewing minutes of meetings of the Board
 of Directors and correspondence between the Incorporated Cell and the Guernsey Financial Services Commission.
 We gained an understanding of the Board's approach to governance, demonstrated by its review of compliance
 reports, the investment manager's reports and internal control processes;



Annual Report and Audited Financial Statements for the year ended 30 June 2024

Independent Auditor's Report to the Members of VPFP International Cautious Fund IC Limited (continued)

Explanation as to what extent the audit was considered capable of detecting irregularities, including fraud (continued)

- We assessed the susceptibility of the Incorporated Cell's financial statements to material misstatement, including how fraud might occur by considering the risk of management override and by identifying the valuation of investments (specifically manual price overrides) and the recognition of dividend income at year-end (cut-off) as fraud risks. We considered the controls the Incorporated Cell has established to address the risk identified by the directors or that otherwise seek to prevent, detect or deter fraud and how management and those charged with governance monitor those controls. We also considered the existence of any stakeholder influences which may cause management to seek to manipulate the financial performance and did not note any;
- Based on this understanding we designed our audit procedures to identify non-compliance with such laws and
 regulations. Our procedures involved the review of minutes of meetings of the Board of Directors; review of
 compliance reports; review of correspondence with the Guernsey Financial Services Commission; making inquiries of
 those charged with governance; and performance of journal entry testing based on our risk assessment and
 understanding of the business, with a focus on non-standard journals and those relating to areas with an identified
 associated fraud risk, as described above.

A further description of our responsibilities for the audit of the financial statements is located on the Financial Reporting Council's website at https://www.frc.org.uk/auditorsresponsibilities. This description forms part of our auditor's report.

Use of our report

This report is made solely to the Incorporated Cell's members, as a body, in accordance with Section 262 of The Companies (Guernsey) Law 2008 and Paragraph 4.2(4) of the Authorised Collective Investment Schemes (Class B) Rules and Guidance, 2021. Our audit work has been undertaken so that we might state to the Incorporated Cell 's members those matters we are required to state to them in an auditor's report and for no other purpose. To the fullest extent permitted by law, we do not accept or assume responsibility to anyone other than the Incorporated Cell and the Incorporated Cell's members as a body, for our audit work, for this report, or for the opinions we have formed.

Signed by:

Enst Varill

4753914588A54C3...

Ernst & Young LLP Guernsey, Channel Islands

Date: 06 December 2024



Annual Report and Audited Financial Statements for the year ended 30 June 2024

Jeramond

Custodian's Report to the Members of VPFP International Cautious Fund IC Limited

In our opinion, the Cell has, in all material aspects, been managed for the year ended 30 June 2024 in accordance with the provisions of the Principal Documents, Scheme Particulars and The Authorised Collective Investment Schemes (Class B) Rules and Guidance, 2021.

For and on behalf of

Northern Trust (Guernsey) Limited

2 December 2024



Annual Report and Audited Financial Statements for the year ended 30 June 2024

Supplementary Information

| | 30.06.24 | 30.06.23 |
|------------------------------------|-------------|-------------|
| 1 NUMBER OF CHARES OUTSTANDING | | |
| 1. NUMBER OF SHARES OUTSTANDING | | |
| Class A | 6,584,922 | 6,548,398 |
| Class B | 9,697,164 | 9,477,332 |
| | | |
| 2. NET ASSET VALUE PER SHARE - USD | | |
| Class A | 1.32 | 1.22 |
| Class B | 1.24 | 1.16 |
| | | |
| 3. HIGHEST/LOWEST PRICE - USD* | | |
| Class A | 1.32 / 1.16 | 1.23 / 1.09 |
| Class B | 1.24 / 1.10 | 1.16 / 1.04 |
| | | |
| 4. NUMBER OF SHARES SUBSCRIBED | | |
| | 1 070 555 | 254 707 |
| Class A | 1,079,555 | 351,797 |
| Class B | 870,482 | 138,422 |
| | | |
| 5. NUMBER OF SHARES REDEEMED | | |
| Class A | 1,043,031 | 2,176,916 |
| Class B | 650,650 | 452,301 |
| | | |

^{*}The highest/lowest price is based on prices from prior year end to current year end, being 30.06.2024.



Annual Report and Audited Financial Statements for the year ended 30 June 2024

Portfolio Statement

| | Holdings | Fair Value | % of Net Assets |
|---|----------|------------|-----------------|
| | Holamgs | USD | Assets |
| Financial assets at fair value through profit or loss | | <u></u> | |
| Collective Investment Schemes: 92.22% (2023: 91.08%) | | | |
| Asset Allocation Funds | | | |
| Prescient Global Income Fund Class A | 960 | 1,386 | 0.01 |
| Total Asset Allocation Funds | | 1,386 | 0.01 |
| Equity Funds | | | |
| iShares Core MSCI EM IMI UCITS ETF | 24,559 | 842,619 | 4.07 |
| iShares Core MSCI World UCITS ETF | 53,568 | 5,465,543 | 26.40 |
| Total Equity Funds | | 6,308,162 | 30.47 |
| Fixed Income Funds | | | |
| Dodge & Cox Worldwide Global Bond Fund USD Acc | 188,480 | 2,521,856 | 12.18 |
| iShares Global Corporate Bond UCITS ETF | 190,145 | 1,013,663 | 4.90 |
| iShares Global Government Bond UCITS ETF | 453,053 | 2,006,458 | 9.69 |
| PIMCO Funds Global Investors Series - Diversified Income Fund Class I | 107,977 | 3,730,591 | 18.02 |
| PIMCO GIS Global Real Return Fund Institutional USD Accumulation | 91,126 | 2,061,264 | 9.96 |
| Total Fixed Income Funds | _ | 11,333,832 | 54.75 |
| Money Market Funds | | | |
| Ninety One Global Strategy Fund - US Dollar Money Fund I Acc USD | 62,640 | 1,446,039 | 6.99 |
| Total Money Market Funds | 02,040 _ | 1,446,039 | 6.99 |
| iotal Money Market Funds | | 1,440,033 | 0.33 |
| Total Collective Investment Schemes | _ | 19,089,419 | 92.22 |
| Property and Infrastructure Investment Trusts and ETFs: 5.01% (2023: 4.88%) | 1 | | |
| iShares Global REIT ETF | 44,641 | 1,037,903 | 5.01 |
| Total Property and Infrastructure Investment Trusts and ETFs | ,0 | 1,037,903 | 5.01 |
| rotal Property and impast acture investment musts and 2113 | _ | 1,007,300 | |
| Financial assets at fair value through profit or loss | | 20,127,322 | 97.23 |
| Other Net Assets: 2.77% (2023: 4.04%) | | 574,701 | 2.77 |
| Net Assets Attributable to Holders of Participating Redeemable Shares | - | 20,702,023 | 100.00 |
| | | | |



Annual Report and Audited Financial Statements for the year ended 30 June 2024

Statement of Financial Position

| ASSETS | Notes | Year ended 30.06.24 <u>USD</u> | Year ended 30.06.23 <u>USD</u> |
|---|---------|--------------------------------------|--------------------------------------|
| | | | |
| CURRENT ASSETS | _ | 645 242 | 662 447 |
| Cash and cash equivalents Financial assets at fair value through profit or loss | 7 6 | 615,213 20,127,322 | 662,447 18,216,946 |
| Due on issue of redeemable preference shares | 3 | 20,127,322 | 136,131 |
| Deposit interest receivable | 3 | - 1,577 | 1,247 |
| Other receivables | 8 | 609 | 566 |
| Total assets | 0 _ | 20,744,721 | 19,017,337 |
| Total assets | = | 20,744,721 | 13,017,337 |
| LIABILITIES | | | |
| CURRENT LIABILITIES | | | |
| Other payables | 9 | 42,598 | 33,620 |
| Liabilities (excluding net assets attributable to holders of | | | |
| participating redeemable shares) | | 42,598 | 33,620 |
| Net assets attributable to holders of participating redeemable shares | 3 & 11_ | 20,702,023 | 18,983,617 |
| Total liabilities | | 20,744,621 | 19,017,237 |
| SHAREHOLDERS' EQUITY | | | |
| Management shares | 10 | 100 | 100 |
| Total equity | _ | 100 | 100 |
| .our oquity | _ | | |
| Total equity and liabilities | = | 20,744,721 | 19,017,337 |
| Net asset value per participating redeemable share | 11 | | |
| Class A | | 1.32 | 1.22 |
| Class B | | 1.24 | 1.16 |
| | | | |

The notes 1 to 16 on pages 20 to 35 form part of these financial statements.

These financial statements were authorised for issue by the Board of Directors on 2 December 2024 and signed on its behalf by:

Marie Curutchet

Director

Robert Rhodes Director



Annual Report and Audited Financial Statements for the year ended 30 June 2024

Statement of Comprehensive Income

| | | Year ended 30.06.24 | Year ended 30.06.23 |
|--|-------|------------------------|------------------------|
| | Notes | <u>USD</u> | <u>USD</u> |
| INCOME | | | |
| Net realised gains/(losses) on financial assets at fair value through profit | | | |
| or loss | 6 | 196,141 | (216,839) |
| Change in unrealised gains on financial assets at fair value through profit | | | |
| or loss | 6 _ | 1,315,953 | 1,336,293 |
| Net gains on financial assets at fair value through profit or loss | | 1,512,094 | 1,119,454 |
| Deposit interest | | 15,003 | 16,537 |
| Dividend income | | 29,587 | 22,937 |
| Other foreign exchange (losses)/gains | | (32) | 7 |
| Total net income for the year | _ | 1,556,652 | 1,158,935 |
| OPERATING EXPENSES | | | |
| Audit fee | | (12,065) | (7,101) |
| Management, Investment Management and Administration fee | 13 | (50,657) | - |
| Management and Administration fee | 13 | (5,456) | (57,087) |
| Investment Management fee | 13 | (17,174) | (179,029) |
| Sub-Investment Management fee | 13 | (152,319) | - |
| Custodian fee | 13 | (10,647) | (9,601) |
| Director's fee | 13 | (10,000) | - |
| Sundry expenses | | (5,609) | (8,496) |
| Total operating expenses | _ | (263,927) | (261,314) |
| Net profit for the year | | 1,292,725 | 897,621 |
| Withholding tax | | (8,876) | (6,881) |
| Increase in net assets attributable to holders of | _ | | |
| participating redeemable shares from operations | _ | 1,283,849 | 890,740 |

All items in the above statement derive from continuing operations. There is no difference between the increase in the net assets attributable to holders of participating redeemable shares and comprehensive income.

The notes 1 to 16 on pages 20 to 35 form part of these financial statements.



Annual Report and Audited Financial Statements for the year ended 30 June 2024

Statement of Cash Flows

| | Year ended 30.06.24 USD | Year ended 30.06.23 USD |
|--|-------------------------------|-------------------------------|
| CASH FLOW FROM OPERATING ACTIVITIES | | |
| Increase in net assets attributable to holders of participating | | |
| redeemable shares from operations | 1,283,849 | 890,740 |
| ADJUSTMENT FOR: | | |
| Net realised (gains)/losses on financial assets at fair value through profit | | |
| or loss | (196,141) | 216,839 |
| Net change in unrealised losses on financial assets at fair value through | | |
| profit or loss | (1,315,953) | (1,336,293) |
| Effect of foreign exchange rate on cash | (3) | 6 |
| Dividend income | (29,587) | (22,937) |
| Withholding tax | 8,876 | 6,881 |
| Deposit interest | (15,003) | (16,537) |
| Operating losses before working capital changes | (263,962) | (261,301) |
| | | |
| Net (increase)/decrease in other receivables | (43) | 79 |
| Net increase/(decrease) in other payables | 8,978 | (3,243) |
| Purchase of financial assets at fair value through profit or loss* | (6,958,826) | (4,965,079) |
| Sale of financial assets at fair value through profit or loss* | 6,560,544 | 7,088,944 |
| Dividend income | 20,711 | 16,056 |
| Deposit interest | 14,673 | 15,290 |
| Net cash (used in)/generated from operating activities | (617,925) | 1,890,746 |
| CASH FLOW FROM FINANCING ACTIVITIES | | |
| Cash received from issuance of participating redeemable shares | 2,567,336 | 446,641 |
| Cash paid on redemption of participating redeemable shares | (1,996,648) | (3,760,787) |
| Net cash generated from/(used in) financing activities | 570,688 | (3,314,146) |
| | | |
| Net decrease in cash and cash equivalents | (47,237) | (1,423,400) |
| Cash and cash equivalents at the beginning of the year | 662,447 | 2,085,853 |
| Effect of foreign exchange rate on cash | 3 | (6) |
| Cash and cash equivalents at the end of the year | 615,213 | 662,447 |

The notes 1 to 16 on pages 20 to 35 form part of these financial statements.

^{*}Purchases and sales of financial assets at fair value through profit or loss have been included as operating activity as this is the primary activity of the Cell.



Annual Report and Audited Financial Statements for the year ended 30 June 2024

Statement of Changes in Net Assets Attributable to Holders of Participating Redeemable Shares

| | Note | Year ended 30.06.24 <u>USD</u> | Year ended 30.06.23 <u>USD</u> |
|---|------|---------------------------------------|--------------------------------------|
| Net assets attributable to holders of participating redeemable shares at the beginning of the year | | 18,983,617 | 20,495,892 |
| Proceeds from issuance of participating redeemable shares Payments on redemption of participating redeemable shares Increase in net assets attributable to holders of participating redeemable shares from operations | | 2,431,205 (1,996,648) 1,283,849 | 582,772 (2,985,787) 890,740 |
| Net assets attributable to holders of participating redeemable shares at the end of the year | 11 | 20,702,023 | 18,983,617 |

The notes 1 to 16 on pages 20 to 35 form part of these financial statements.



Annual Report and Audited Financial Statements for the year ended 30 June 2024

Notes to the Financial Statements

1. General information

The VPFP International Cautious Fund IC Limited (the "Incorporated Cell" or "Cell") with company number 50897, is a Guernsey registered, Limited Liability Incorporated Cell of Momentum Mutual Fund ICC Limited (the "Company").

The Cell aims to operate a diversified portfolio consisting of assets in liquid form and participatory interests of portfolios of Collective Investment Schemes or other similar schemes, which invest into a wide range of asset classes including cash, fixed income, equities, commodities and property. The portfolio aims to provide a balance between capital preservation and capital growth over the full investment cycle. The Cell is ideally suited to investors with a moderate risk tolerance and with an investment horizon of 3 years or longer.

The Cell intends to achieve its investment objective through a diversified global portfolio as described above. The portfolios have flexibility in terms of currencies and asset allocation both between and within asset classes, countries and regions. The Cell may invest in the units or shares of Collective Investment Schemes which are also managed or operated by the Manager or an associate of the Manager. Neither the Manager nor any such associated company shall be liable to account to investors for any profit, charges or remuneration made or received by the Manager or any such associated company and the Manager's fee shall not be abated thereby.

The Cell's investment activities are managed by Momentum Wealth International Limited (the "Manager"), with the investment management delegated to Momentum Global Investment Management Limited (the "Investment Manager"), and Ampersand Asset Management (Pty) Ltd acting as the Sub-Investment Manager.

On 7 August 2023, the following amendments were made to the Supplemental Prospectus of the Cell and were effective from that date:

- The Management Agreement has been adjusted to reflect that the Manager shall settle the fees of the Administrator and the Investment Manager on behalf of the Cell from the proceeds of the Management fee. The Manager shall be entitled to the payment of a fee of 0.30% of the NAV of the Cell per annum (subject to a minimum fee of USD40,000 per annum);
- Due to the above changes the Sub-Investment Management fee will no longer be paid out of the fee received by the Investment Manager;
- The Directors' fees have been adjusted to USD10,000 per annum; and
- The Commission has agreed to disapply rule 2.07(10) of the Rules to the Cell (previously 2.08(9) of the Rules), as detailed in Prospectus.

The financial statements were authorised for issue by the Board of Directors on 2 December 2024.

2. Material accounting policies

The principal accounting policies detailed below have been consistently applied in the preparation of the financial statements.

2.1 Basis of preparation

The financial statements for the Incorporated Cell have been prepared on a going concern basis, in accordance with International Financial Reporting Standards ("IFRS"). The financial statements have been prepared under the historical cost convention, as modified by the revaluation of financial assets and financial liabilities at fair value through profit or loss (including derivative financial instruments).

The preparation of financial statements in conformity with IFRS requires the use of certain critical accounting estimates, which are disclosed in note 4 of these Incorporated Cell's financial statements. It also requires the Board of Directors to exercise its judgement in the process of applying the Incorporated Cell's accounting policies.

Going concern

The Directors have made an assessment of going concern. At the time of approving the financial statements, the Board has assessed redemption levels and there have been no significant redemptions. The Board has also considered the liquid nature of the investment portfolio, the absence of any borrowings or commitments and the economic viability of the Cell which is driven by its net asset value.

After careful consideration the Board is satisfied that the Cell has sufficient liquidity to meet its liabilities for the period to 31 December 2025 and therefore it is appropriate to adopt the going concern basis in preparing the financial statements and they have a reasonable expectation that the Cell will continue in existence as a going concern.



Annual Report and Audited Financial Statements for the year ended 30 June 2024

Notes to the Financial Statements

2. Material accounting policies (continued)

2.2 Adoption of new and revised accounting standards

The Directors have adopted a policy of applying new standards and interpretations when they become effective.

Standards, amendments and interpretations effective during the year

The following accounting standards, amendments and interpretations became effective for the first time in this reporting period:

Periods beginning on or after 1 January 2023:

- (a) IAS 8 Definition of Accounting Estimates Effective from 1 January 2023 Amendments regarding classification of liabilities and disclosure of accounting policies.
- (b) IAS 1 Disclosure Initiative Accounting Policies Effective from 1 January 2023 Amendments to help entities apply materiality judgements to accounting policy disclosure.

IAS 1 has been amended to replace the requirement for entities to disclose their significant accounting policies with a requirement to disclose material accounting policies. The policies presented in the financial statements for the year ended 30 June 2023 have been assessed, and those that are considered material have been disclosed for the year ended 30 June 2024.

The adoption of these standards has not had a material impact on the financial statements of the Incorporated Cell.

Standards, amendments and interpretations in issue not yet effective

A number of new standards, amendments and interpretations are effective for annual periods beginning on or after 1 January 2024 and have not been early adopted in preparing these financial statements. These include:

(a) IFRS S1 and IFRS S2 – Sustainability Disclosure Standards – Effective from 1 January 2024 – New standards regarding the disclosure of sustainability-related financial information.

The Board anticipates that the adoption of these standards, which will be adopted in the period which they become effective, will not have a material impact on the financial statements of the Cell.

2.3 Foreign currency translation

(a) Functional and presentation currency

The currency in which the financial information is shown in the financial statements of the Incorporated Cell is deemed to be its functional and presentational currency. In arriving at the functional currency, the Directors have considered the primary economic environment of the Incorporated Cell, and in doing so have considered the currency in which the original capital was raised, any distributions are to be made, performance is evaluated and ultimately, the currency in which capital would be returned on break up basis. They have also considered the currency to which the majority of the underlying investments are exposed and liquidity is managed. The Directors are of the opinion that the currency selected best represent the functional currency.

(b) Transactions and balances

Foreign currency transactions are translated into the functional currency using the exchange rates prevailing at the dates of the transactions. Foreign exchange gains and losses resulting from the settlement of such transactions and from the translation at year end exchange rates of monetary assets and liabilities denominated in foreign currencies are recognised in the Statement of Comprehensive Income. Translation differences on non-monetary financial assets and liabilities such as equities at fair value through profit or loss are recognised in the Statement of Comprehensive Income within the fair value net gain or loss.



Annual Report and Audited Financial Statements for the year ended 30 June 2024

Notes to the Financial Statements

2. Material accounting policies (continued)

2.4 Financial assets and financial liabilities at fair value through profit or loss

(a) Classification

The Incorporated Cell classifies its investments in Collective Investment Schemes, equities and related derivatives as financial assets or financial liabilities at fair value through profit or loss. These financial assets and financial liabilities are classified by the Board of Directors at fair value through profit or loss at inception. The Incorporated Cell does not classify any derivatives as hedges in a hedging relationship. Financial assets and financial liabilities are designated at fair value through profit or loss at inception, are managed, and their performance evaluated on a fair value basis in accordance with the Incorporated Cell's documented investment strategy. The Incorporated Cell's policies are for the Investment Manager and the Board of Directors to evaluate the information about these financial assets on a fair value basis together with other related financial information.

(b) Recognition/derecognition

Regular-way purchases and sales of investments are recognised on the trade date of the underlying security, so long as the underlying transaction has been confirmed by the relevant counterparty as at the Statement of Financial Position date. Investments are derecognised when the rights to receive cash flows from the investments have expired or the Incorporated Cell has transferred substantially all risks and rewards of ownership.

(c) Measurement

Financial assets and financial liabilities at fair value through profit or loss are initially recognised at fair value. Transaction costs are expensed in the Statement of Comprehensive Income of the Incorporated Cell. Subsequent to initial recognition, all financial assets and financial liabilities at fair value through profit or loss are measured at fair value. Gains and losses arising from changes in the fair value of the 'financial assets or financial liabilities at fair value through profit or loss' category are presented in the Statement of Comprehensive Income in the period in which they arise.

(d) Fair value estimation

Fair value is the price that would be received to sell an asset or paid to transfer a liability in an orderly transaction between market participants at the measurement date. The fair value of financial assets and liabilities traded in active markets (such as publicly traded derivatives and trading securities) are based on quoted market prices at the close of trading on the reporting date. The Incorporated Cell adopted to utilise the last traded market price for both financial assets and financial liabilities where the last traded price falls within the bid-ask spread. In circumstances where the last traded price is not within the bid-ask spread, management will determine the point within the bid-ask spread that is most representative of fair value. As a practical expedient to establish fair value within the bid-ask spread, management will use mid-market pricing. The market price used for assets which are not traded in active markets are those as supplied by their fund administrators.

2.5 Offsetting financial instruments

Financial assets and liabilities are offset and the net amount reported in the Statement of Financial Position when there is a legally enforceable right to offset the recognised amounts and there is an intention to settle on a net basis, or realise the asset and settle the liability simultaneously. The Cell entered into an ISDA Master Netting Agreement with Northern Trust (Guernsey) Limited effective 17 June 2024.

2.6 Forward currency contracts

Forward foreign currency contracts are treated as derivative contracts and as such are recognised at fair value on the date on which they are entered into and subsequently remeasured at their fair value. Fair value is determined by rates in active currency markets. All derivatives are carried as assets when fair value is positive and as liabilities when fair value is negative. The gain or loss on remeasurement to fair value is recognised immediately through profit or loss in the Statement of Comprehensive Income within other losses and gains in the period in which they arise.



Annual Report and Audited Financial Statements for the year ended 30 June 2024

Notes to the Financial Statements

2. Material accounting policies (continued)

2.7 Cash and cash equivalents

Cash and cash equivalents include cash in hand, demand deposits and other short-term highly liquid investments with original maturities of three months or less and bank overdrafts.

2.8 Other financial instruments

For other financial instruments, including amounts due to and from brokers and all receivables and payables, the carrying amounts as shown in the Statement of Financial Position approximate to fair value due to the short-term nature of these financial instruments.

2.9 Share capital

The Incorporated Cell has an authorised share capital of 100 management shares of USD1.00 each and an unlimited number of no par value participating redeemable shares.

(a) Management shares

Management shares were issued to comply with the Guernsey Company Law, prior to its revision in 2008, under which there had to be a class of non-redeemable shares in issue in order that participating redeemable shares may be issued. The management shares are beneficially owned by the Manager, do not carry any right to dividends, are only entitled to vote at shareholder meetings where there are no participating redeemable shares in issue within the Incorporated Cell and are only entitled to return of capital on the winding up of the Incorporated Cell.

The Incorporated Cell has issued 100 management shares.

(b) Participating redeemable shares

The Incorporated Cell's capital is represented by participating redeemable shares with no par value each carrying one vote, no matter which share class. Each share class carries identical rights, the only difference between the classes being either the management fee or the distribution partner fee which is charged to each class. These fees are disclosed in note 13.

The participating redeemable shares are redeemable at the holder's option and are classified as financial liabilities. Participating redeemable shares can be put back to the Incorporated Cell at any time for cash equal to a proportionate share of the Incorporated Cell's net asset value. The participating redeemable share is carried at the redemption amount that is payable at the Statement of Financial Position date if the holder exercises the right to put the share back to the Incorporated Cell.

All participating redeemable shares will rank equally for all dividends and other distributions, as adjusted to reflect any differences in the fees to which each class of participating redeemable share is subject. They are entitled to payment of a proportionate share based on the Cell's net asset value per share on the redemption date. The Cell has no restrictions or specific capital requirements on the subscriptions and redemptions of shares. The relevant movements are shown on the Statement of Changes in Net Assets Attributable to Holders of Participating Redeemable Shares. In accordance with the Cell's investment objectives, and its risk management policies, the Cell endeavours to invest the subscriptions received in appropriate investments while maintaining sufficient liquidity to meet redemptions, such liquidity being augmented by short-term borrowings or disposal of listed securities where necessary.

To determine the net asset value of the Cell for subscriptions and redemptions, investments have been valued based on the last traded market prices as of the close of business on the relevant trading day.



Annual Report and Audited Financial Statements for the year ended 30 June 2024

Notes to the Financial Statements

2. Material accounting policies (continued)

2.10 Capital risk management

The fair value of the Cell's financial assets and financial liabilities approximate to its carrying amounts at the reporting date. For the purposes of this disclosure, shares are considered to be capital.

The Incorporated Cell's objective when managing capital is to safeguard its ability to continue as a going concern in order to provide returns for shareholders. There are no externally imposed capital requirements on the Incorporated Cell. The Incorporated Cell has no intention to borrow, other than to fund short term liquidity requirements. The Incorporated Cell may arrange an overdraft facility for such purposes.

2.11 Interest and dividend income

Dividend income is recognised when the right to receive payment is established. All deposit interest and other income is accounted for on an accruals basis.

2.12 Expenses

Expenses are accounted for on an accruals basis and all amounts have been allocated to the Statement of Comprehensive Income.

2.13 Custodian bank charges

Custodian bank charges include additional fees on top of the asking price of the security. The bid-asking spread is not disclosed as part of a custodian bank charge. This spread is included in the Statement of Comprehensive Income within the fair value net gain or loss.

2.14 Taxation

The Cell has been granted Exempt Status under the terms of The Income Tax (Exempt Bodies) (Guernsey) Ordinance, 1989 to income tax in Guernsey. Its liability is an annual fee of £1,600 (2023: £1,200).

The Cell incurs withholding taxes imposed by certain countries on investment income and capital gains. Such income or gains are recorded gross of withholding taxes in the Statement of Comprehensive Income. Withholding taxes are shown as a separate item in the Statement of Comprehensive Income.

3. Financial risk management

3.1 Strategy in using financial instruments

The Cell's activities and investment objectives expose its to a variety of financial risks: market risk (which is made up of price risk, interest rate risk and currency risk), credit risk and liquidity risk (including cash flow risk). The Cell's overall risk management programme seeks to maximise the return derived for the level of risk to which the Cell is exposed and focuses on the unpredictability of financial markets and seeks to minimise potential adverse effects on the Cell's financial performance. The following policies and procedures to mitigate risk have been in place throughout the year.

The Cell's policy allows it to use derivative financial instruments to both moderate and create certain risk exposure. The Cell did not hold any derivative financial instrument during the current or prior years.

3.2 Market price risk

Market price risk is the risk that the fair value of future cash flows will fluctuate because of changes in market prices, other than those arising from currency or interest rate risk. The Cell is subject to market price risk as it trades primarily in Collective Investment Schemes. Through its investment in traded securities and instruments the Cell is subject to market movements in the equity and bond markets.

All investments present a risk of loss of capital. The Investment Manager moderates this risk through a careful selection of securities and other financial instruments within specified limits. The maximum risk resulting from financial instruments is determined by the fair value of the financial instruments. The Cell's overall market positions are monitored by the Investment Manager and are reviewed by the Board of Directors.



Annual Report and Audited Financial Statements for the year ended 30 June 2024

Notes to the Financial Statements

3. Financial risk management (continued)

3.2 Market price risk (continued)

The Cell's market price risk is managed through diversification of the investment portfolio by exposure to varying product categories, hence concentration of risk is minimised. At the year end, the financial assets at fair value through profit or loss, which are subject to market price risk, are as follows:

| As at 30 June | 2024 | | 2023 | |
|--|------------|----------|------------|----------|
| | | % of net | | % of net |
| | Fair Value | assets | Fair Value | assets |
| | <u>USD</u> | | <u>USD</u> | |
| Collective Investment Schemes | 19,089,419 | 92.22 | 17,291,448 | 91.08 |
| Property and Infrastructure Investment Trusts and ETFs | 1,037,903 | 5.01 | 925,498 | 4.88 |
| | 20,127,322 | 97.23 | 18,216,946 | 95.96 |

The Cell's market price risk is affected by three main components: changes in actual market prices, interest rate and foreign currency movements. Interest rate and foreign currency exchange rate movements are covered in notes 3.3 and 3.5, respectively. If the market indexes increased or decreased by 10% with all other variables held constant, the increase or decrease respectively in net assets attributable to holders of participating redeemable shares would amount to:

| As at 30 June | 2024 | 2023 |
|--|------------|------------|
| | Change in | Change in |
| | fair value | fair value |
| | <u>USD</u> | <u>USD</u> |
| Collective Investment Schemes | 1,908,942 | 1,729,145 |
| Property and Infrastructure Investment Trusts and ETFs | 103,790 | 92,550 |
| | 2,012,732 | 1,821,695 |
| | | |

3.3 Interest rate risk

The Cell's interest-bearing financial assets and liabilities expose it to risks associated with the effects of fluctuations in the prevailing levels of market interest rates on its financial position and cash flows.

The majority of the Cell's financial assets and liabilities are non-interest bearing. As a result, the Cell is not subject to significant amounts of risk due to fluctuations in the prevailing levels of market interest rates. Any excess cash and cash equivalents are invested at short-term market interest rates.

The table below summarises the Cell's exposure to interest rate risks. It includes the Cell's assets and trading liabilities at fair values, all of which have contractual re-pricing or maturity dates within one month.

| As at 30 June | 2024 | 2023 |
|---|------------|------------|
| | <u>USD</u> | <u>USD</u> |
| Net financial assets on which no interest is paid | 20,086,810 | 18,321,170 |
| Net floating rate financial assets | 615,213 | 662,447 |



Annual Report and Audited Financial Statements for the year ended 30 June 2024

Notes to the Financial Statements

3. Financial risk management (continued)

3.3 Interest rate risk (continued)

Should interest rates have increased/decreased by 50 basis points with all other variables remaining constant, the increase/decrease in the net assets attributable to participating redeemable shareholders would amount to approximately:

| As at 30 June | 2024 <u>USD</u> | 2023 <u>USD</u> |
|--|--------------------|--------------------|
| Movement in net floating rate financial assets | 3,076 | 3,312 |

3.4 Cash flow risk

The Cell holds a limited amount of cash and cash equivalents that expose the Cell to cash flow interest rate risk. The risk exposure here is deemed minimal.

3.5 Currency risk

Currency risk is the risk that the fair value of future cash flows will fluctuate as a result of changes in foreign currency exchange rates. The Cell holds assets, including investments denominated in currencies other than its functional currency, US Dollar, and therefore it is exposed to currency risk. The exposures are based on the currencies of the underlying assets in the Cell. Investments made via Collective Investment Funds, are treated as a single asset with its currency of exposure being assumed to be its reporting currency.

The table below summarises the Cell's exposure to currency risks:

| As at 30 June | 2024 | 2023 |
|------------------|------------|------------|
| | <u>USD</u> | <u>USD</u> |
| Net GBP exposure | (11,080) | (9,067) |
| Net EUR exposure | 158 | 158 |
| Net ZAR exposure | (2,129) | (1,966) |

In accordance with the Cell's policy, the Investment Manager monitors the Cell's currency position on a regular basis, and the Board of Directors reviews it periodically. The Cell has the ability to enter into forward foreign exchange contracts in an attempt to mitigate any significant currency risk, however to date the Investment Manager and Board of Directors have deemed that such contracts have not been necessary.

Should the Cell's functional currency have strengthened, or weakened, by 5% against other currencies to which it is exposed, and all other variables, including the price of all investments, had held constant, the net asset attributable to participating redeemable shareholders would have increased, or decreased, as follows:

| As at 30 June | 2024 | 2023 |
|---------------|------------|------------|
| | <u>USD</u> | <u>USD</u> |
| GBP exposure | (554) | (453) |
| EUR exposure | 8 | 8 |
| ZAR exposure | (106) | (98) |



Annual Report and Audited Financial Statements for the year ended 30 June 2024

Notes to the Financial Statements

3. Financial risk management (continued)

3.6 Credit risk

Credit risk is the risk that one party to a financial instrument will cause a financial loss for the other party by failing to discharge an obligation.

There is a risk that an investee company may be unable to satisfy a valid redemption request made by the Cell. The Directors consider that the Investment Manager mitigates this risk by way of its investment process, as described in note 3.2. No such redemption problems have been encountered.

All transactions in listed securities are settled/paid for upon delivery using approved brokers. Delivery of securities sold is only made once the broker has received payment. Payment is made on a purchase once the securities have been received by the broker. Given the relatively short settlement period, and the high credit quality of the brokers used, the risk here is considered to be minimal.

The Cell manages its exposure to credit risk associated with its cash deposits by selecting Northern Trust (Guernsey) Limited as the counterparty to hold all cash deposits for the Cell. The Northern Trust Company is a wholly owned subsidiary of the Northern Trust Corporation. The credit rating for Northern Trust Corporation from Standard and Poor's is A+. The credit rating from Moody's is A2.

The Cell's maximum exposure to credit risk is the carrying value of the assets on its Statement of Financial Position.

3.7 Liquidity risk

Liquidity risk is the risk that the Cell will encounter difficulty in meeting obligations associated with its financial liabilities. The main liquidity risk is the risk that the Cell may be unable to recover funds invested through the usual redemption processes which may result in the Cell having insufficient funds to settle a transaction on the due date. Due to the nature of the Cell, the majority of investments held are in marketable securities that are readily tradeable and have reported no warnings regarding their ability to process redemptions as normal.

The Cell has the ability to borrow to meet short term liquidity requirements, however, to date the Cell has not entered into such arrangements.

The table below analyses the Cell's financial assets and financial liabilities into relevant maturity groupings based on the remaining period at the statement of financial position date to the contractual maturity date. The amounts in the table are the contractual undiscounted cash flows. Balances due within 12 months equal their carrying balances, as the impact of discounting is not significant.

| | Less than 1 month <u>USD</u> | Between 1 and 12 months <u>USD</u> | 2024 Total <u>USD</u> | 2023 Total <u>USD</u> |
|---|------------------------------------|---|-----------------------------|-----------------------------|
| | | | | |
| Cash and cash equivalents | 615,213 | - | 615,213 | 662,447 |
| Financial assets at fair value through profit or loss | 20,127,322 | - | 20,127,322 | 18,216,946 |
| Due on issue of redeemable preference shares | - | - | - | 136,131 |
| Deposit interest receivable | 1,577 | - | 1,577 | 1,247 |
| Other receivables | 509 | - | 509 | 466 |
| Other payables | (42,598) | - | (42,598) | (33,620) |
| Net assets attributable to holders of | | | | |
| participating redeemable shares | (20,702,023) | - | (20,702,023) | (18,983,617) |
| Net liquidity position | - | - | - | - |



Annual Report and Audited Financial Statements for the year ended 30 June 2024

Notes to the Financial Statements

3. Financial risk management (continued)

3.7 Liquidity risk (continued)

Participating redeemable shares are redeemed on demand at the holder's option. However, the Board of Directors does not envisage that the contractual maturity disclosed in the table above will be representative of the actual cash flows, as holders of these instruments typically retain them for the medium to long term.

3.8 Management of capital

The Board, with the assistance of the Investment Manager, manages the capital of the Cell in accordance with the investment objectives and policies. The Cell's overall strategy remains unchanged.

The Cell has no externally imposed capital requirements.

3.9 Fair value disclosure

In the opinion of the Directors, there are no material differences between the net asset values of the underlying assets and fair values of the financial assets and liabilities.

4. Critical accounting estimates and judgments

The fair value of investments is considered to be the quoted, active market prices, or prices as supplied by the Fund Administrators of the Cell's underlying investments.

Management makes estimates and assumptions concerning the future. The resulting accounting estimates will, by definition, seldom equal the related actual results. The estimates and assumptions that have a significant risk of causing a material adjustment to the carrying amounts of assets and liabilities are outlined below.

The fair value of investments in investee funds that are not quoted in an active market is determined primarily by reference to the latest available redemption price of such units for each investee fund, as determined by the administrator of such investee fund. The Investment Manager may make adjustments to the reported net asset value of various investee funds based on considerations such as:

- the liquidity of the investee fund or its underlying investments;
- the value date of the net asset value provided;
- any restrictions on redemptions; and
- the basis of accounting and, in instances where the basis of accounting is other than fair value, fair valuation information provided by the investee fund's advisors.

The prices are reviewed by the Investment Manager on a periodic basis. The Cell does not hold any Level 3 investments.

5. Portfolio analysis

The Cell's portfolio is organised by focusing on the type of security held, and then secondarily by geographical analysis based on the location of the investment.

The Cell operates using the main sector types which are disclosed in note 3.2 and the following main geographical areas:

| | 2024 | 2023 |
|--------------------------|------------|------------|
| | <u>USD</u> | <u>USD</u> |
| Cayman Islands | - | 1,072,327 |
| Ireland | 17,643,380 | 14,888,732 |
| Luxembourg | 1,446,039 | 1,330,388 |
| United States of America | 1,037,903 | 925,498 |
| | 20,127,322 | 18,216,946 |

The geographical segment for the portfolio is considered to be the financial assets country of incorporation.



Annual Report and Audited Financial Statements for the year ended 30 June 2024

Notes to the Financial Statements

6. Financial assets at fair value through profit or loss

| | 2024 | 2023 |
|---|-------------|-------------|
| Financial assets at fair value through profit or loss | <u>USD</u> | <u>USD</u> |
| Collective Investment | 19,089,419 | 17,291,448 |
| Property Funds | 1,037,903 | 925,498 |
| Total financial assets at fair value through profit or loss | 20,127,322 | 18,216,946 |
| Movement on financial assets at fair value through profit or loss | | |
| Fair value of financial assets at the beginning of the year | 18,216,946 | 18,477,786 |
| Purchases of financial assets | 6,958,826 | 4,965,079 |
| Sales of financial assets | (6,560,544) | (6,345,373) |
| Net realised gains/(losses) on financial assets | 196,141 | (216,839) |
| Movement in unrealised gains on revaluation of financial assets | 1,315,953 | 1,336,293 |
| Fair value of financial assets at the end of the year | 20,127,322 | 18,216,946 |
| Comprising: | | |
| Cost at the end of the year | 18,373,194 | 17,778,771 |
| Unrealised gains at the end of the year | 1,754,128 | 438,175 |
| | 20,127,322 | 18,216,946 |

IFRS 13 requires the Cell to classify fair value hierarchy that reflects the significance of the inputs used in making the measurements. The hierarchy has the following levels:

- Level 1 quoted prices (unadjusted) in active markets for identical assets or liabilities that the entity can access at the measurement date;
- Level 2 inputs other than quoted prices included within Level 1 that are observable for the asset or liability, either directly (i.e. as prices) or indirectly (i.e. derived from prices); and
- Level 3 inputs for the asset or liability that are not based on observable market data (unobservable inputs).

The level in the fair value hierarchy, within which the fair value measurement is categorised in its entirety, is determined on the basis of the lowest level input that is significant to the fair value measurement in its entirety. For this purpose, the significance of an input is assessed against the fair value measurement in its entirety. If a fair value measurement uses observable inputs that require significant adjustment based on unobservable inputs, that measurement is a Level 3 measurement. Assessing the significance of a particular input to the fair value measurement in its entirety requires judgement, considering factors specific to the asset or liability.

The determination of what constitutes 'observable' requires significant judgement by the Board. The Board considers observable market data that is readily available, readily distributed or updated, reliable and verifiable, not proprietary and provided by independent sources that are actively involved in the relevant market.

The investments classified as Level 1 consist of financial assets that are actively traded with fair values readily available from recognised exchanges. The Level 1 hierarchy may also include investments in funds that are priced by the underlying administrator where the Cell considers it to be the most advantageous market and would enter into transactions based on those prices.



Annual Report and Audited Financial Statements for the year ended 30 June 2024

Notes to the Financial Statements

6. Financial assets at fair value through profit or loss (continued)

The investments classified as Level 2 are investments in funds that are actively traded and priced less frequently than monthly but not greater than quarterly for which fair values are obtained from the underlying administrator or fund manager.

The investments classified as Level 3 are investments that are illiquid investments and investments that are traded but priced less frequently than quarterly.

The following tables present the Cell's financial assets and financial liabilities measured at fair value by level within the valuation hierarchy as of 30 June 2024 and 30 June 2023:

| 30 June 2024 | Level 1 | Level 2 | Level 3 | Total |
|--|------------|------------|---------|------------|
| | USD | USD | USD | USD |
| Financial assets at fair value through profit or loss | | | | |
| Collective Investment Schemes | 19,089,419 | - | - | 19,089,419 |
| Property and Infrastructure Investment Trusts and ETFs | 1,037,903 | - | - | 1,037,903 |
| | 20,127,322 | - | - | 20,127,322 |
| | | | | |
| 30 June 2023 | Level 1 | Level 2 | Level 3 | Total |
| | <u>USD</u> | <u>USD</u> | USD | <u>USD</u> |
| Financial assets at fair value through profit or loss | | | | |
| Collective Investment Schemes | 17,291,448 | - | - | 17,291,448 |
| Property and Infrastructure Investment Trusts and ETFs | 925,498 | - | - | 925,498 |
| | 18,216,946 | - | - | 18,216,946 |

There were no movements or reclassifications of investments within the levels of the fair value hierarchy during the years ended 30 June 2024 and 30 June 2023.

The Cell's cash and cash equivalents and short-term receivables and payables are recorded at carrying value which approximates fair value.

7. Cash and cash equivalents

For the purposes of the Statement of Cash Flows, cash and cash equivalents comprise the following balances with original maturity of less than 90 days:

| | 2024 | 2023 |
|------------------------------|------------|------------|
| | <u>USD</u> | <u>USD</u> |
| Cash at bank | 615,213 | 662,447 |
| | 615,213 | 662,447 |
| 8. Other receivables | | |
| | 2024 | 2023 |
| | <u>USD</u> | <u>USD</u> |
| Prepayments | 509 | 466 |
| Management shares receivable | 100 | 100 |
| | 609 | 566 |



Annual Report and Audited Financial Statements for the year ended 30 June 2024

Notes to the Financial Statements

9. Other payables

| Management, Investment Management and Administration fee payable Management and Administration fee payable Investment Management fee payable Sub-Investment Management fee payable Custodian fee payable Directors' fee payable Audit fee payable Sundry expenses payable 2,914 4,636 4,636 14,636 14,636 14,636 14,636 14,636 14,636 14,636 10,646 10,000 4,086 | | 2024 | 2023 |
|--|--|------------|------------|
| Management and Administration fee payable Investment Management fee payable Sub-Investment Management fee payable Custodian fee payable Directors' fee payable Audit fee payable Sundry expenses payable - 4,61 - 14,54 - 14,54 - 14,04 - 14, | | <u>USD</u> | <u>USD</u> |
| Investment Management fee payable Sub-Investment Management fee payable Custodian fee payable Directors' fee payable Audit fee payable Sundry expenses payable - 14,54 14,245 10,000 10,000 2,914 4,08 | Management, Investment Management and Administration fee payable | 4,636 | - |
| Sub-Investment Management fee payable14,245Custodian fee payable5391,64Directors' fee payable10,000Audit fee payable10,2648,72Sundry expenses payable2,9144,08 | Management and Administration fee payable | - | 4,619 |
| Custodian fee payable5391,64Directors' fee payable10,000Audit fee payable10,2648,72Sundry expenses payable2,9144,08 | Investment Management fee payable | - | 14,545 |
| Directors' fee payable10,000Audit fee payable10,2648,72Sundry expenses payable2,9144,08 | Sub-Investment Management fee payable | 14,245 | - |
| Audit fee payable 10,264 8,72 Sundry expenses payable 2,914 4,08 | Custodian fee payable | 539 | 1,643 |
| Sundry expenses payable 2,914 4,08 | Directors' fee payable | 10,000 | - |
| | Audit fee payable | 10,264 | 8,725 |
| 42,598 33,62 | Sundry expenses payable | 2,914 | 4,088 |
| | | 42,598 | 33,620 |

10. Share capital

The Cell has an authorised share capital of 100 management shares of USD1.00 each and an unlimited number of no par value participating redeemable shares.

| | 2024 | 2023 |
|--|------------|------------|
| Management Shares in Issue | <u>USD</u> | <u>USD</u> |
| Management shares | 100 | 100 |
| | | |
| | Year ended | Year ended |
| Participating Redeemable Shares in Issue - Class A | 30.06.24 | 30.06.23 |

| Balance at the end of the year | 6,584,922 | 6,548,398 |
|---|-------------|-------------|
| Redemption of participating redeemable shares | (1,043,031) | (2,176,916) |
| Issue of participating redeemable shares | 1,079,555 | 351,797 |
| Balance at the beginning of the year | 6,548,398 | 8,373,517 |
| | | |

| Balance at the end of the year | 9,697,164 | 9,477,332 |
|--|-----------|-----------|
| Redemption of participating redeemable shares | (650,650) | (452,301) |
| Issue of participating redeemable shares | 870,482 | 138,422 |
| Balance at the beginning of the year | 9,477,332 | 9,791,211 |
| Participating Redeemable Shares in Issue - Class B | | |

11. Net asset value per participating redeemable share

| As at 30 June | NAV per share 2024 <u>USD</u> | Net assets attributable 2024 <u>USD</u> | Shares in issue 2024 | NAV per share 2023 <u>USD</u> | Net assets attributable 2023 <u>USD</u> | Shares in issue 2023 |
|---------------|--|--|----------------------------|--|--|----------------------------|
| Class A | 1.32 | 8,663,032 | 6,584,922 | 1.22 | 8,012,805 | 6,548,398 |
| Class B | 1.24 | 12,038,991 | 9,697,164 | 1.16 | 10,970,812 | 9,477,332 |
| Total | _ | 20,702,023 | 16,282,086 | _ | 18,983,617 | 16,025,730 |



Annual Report and Audited Financial Statements for the year ended 30 June 2024

Notes to the Financial Statements

12. Dividends payable to participating redeemable shareholders

No dividends were paid during the year (2023: Nil) and the Board does not intend to pay any dividends. All available income will be reinvested.

13. Related-party transactions

Parties are considered to be related if one party has the ability to control the other party or exercise significant influence over the other party in making financial or operational decisions.

13.1 Management and Administration fee

The Cell is managed by Momentum Wealth International Limited (the "Manager"), a management company incorporated in Guernsey, providing management services to the Cell under the terms of the management agreement in place.

Up until 6 August 2023, pursuant to the Management and Administration Agreements, the Manager and the Administrator were entitled to receive a fee (the "Management and Administration fee") for the services rendered in connection with the Cell. The Management and Administration fee accrued as at each Valuation Point, based on the current valuation of the Cell and was payable monthly in arrears, subject to a minimum annual fee of USD22,000 or currency equivalent.

The Management and Administration fee was chargeable on a sliding scale, in respect of all Share Classes, as follows:

| Fee - % of NAV per annum | <u>Cell NAV</u> |
|--------------------------|-----------------------|
| 0.30% | Up to USD30m |
| 0.25% | From USD30m to USD60m |
| 0.25% | Over USD60m |

Management and Administration fee charged during the year and accrued at year end:

| | 2024 | 2023 |
|-------------------------|------------|------------|
| | <u>USD</u> | <u>USD</u> |
| Charged during the year | 5,456 | 57,087 |
| Accrued at year end | - | 4,619 |

13.2 Investment Management fee

Up until 6 August 2023, pursuant to the Investment Management Agreement, Momentum Global Investment Management Limited (the "Investment Manager") was entitled to receive a fee (the "Investment Management fee") of 0.80% of the NAV of the Cell per annum in respect of the Class A shares and 1.05% of the NAV of the Cell per annum in respect of the Class B shares. The Investment Management fee accrued as at each Valuation Point, based on the current valuation of the Cell and share classes and is payable monthly in arrears.

Investment Management fee charged during the year and accrued at year end:

| 202 | 1 2023 |
|--------------------------------|------------|
| <u>USI</u> | <u>USD</u> |
| Charged during the year 17,174 | 179,029 |
| Accrued at year end | 14,545 |



Annual Report and Audited Financial Statements for the year ended 30 June 2024

Notes to the Financial Statements

13. Related-party transactions (continued)

13.3 Management, Investment Management and Administration fee

On 7 August 2023 amendments were made to the Supplemental Cell Prospectus and the following changes became effective from that date:

- A Management agreement was entered into whereby the Manager shall settle the fees of the Administrator and the Investment Manager on behalf of the Cell from the proceeds of the Management, Investment Management and Administration fee; and
- The Manager will be entitled to a payment of a fee of 0.30% of the NAV of the Cell per annum (subject to a minimum fee of USD40,000 per annum) (the "Management, Investment Management and Administration fee"). The Management, Investment Management and Administration fee will accrue as at each Valuation Point, based on the current valuation of the Cell and is payable monthly in arrears.

Management, Investment Management and Administration fee charged during the year and accrued at year end:

| | 2024 | 2023 |
|-------------------------|------------|------------|
| | <u>USD</u> | <u>USD</u> |
| Charged during the year | 50,657 | |
| Accrued at year end | 4,636 | - |

13.4 Sub-Investment Management fee

The Investment Manager has appointed Ampersand Asset Management (Pty) Ltd, a South African registered company as Sub-Investment Manager to the Cell (the "Sub-Investment Manager").

The Sub-Investment Manager is entitled to receive a fee (the "Sub-Investment Management fee") of 0.75% of the NAV of the Cell per annum in respect of the Class A shares and 1.00% of the NAV of the Cell per annum in respect of the Class B shares. The Sub-Investment Management fee will accrue as at each Valuation Point, based on the current valuation of the Cell and is payable monthly in arrears.

Up until 6 August 2023, the Sub-Investment Management fee was paid out of the fee received by the Investment Manager on behalf of the Cell. Effective from the 7 August 2023 due to amendments in the Supplemental Cell Prospectus, the Sub-Investment Management fee will be paid directly by the Cell.

Sub-Investment Management fee charged during the year and accrued at year end:

| | 2024 <u>USD</u> | <u>USD</u> |
|-------------------------|--------------------|------------|
| Charged during the year | 152,319 | _ |
| Accrued at year end | 14,245 | _ |

13.5 Custodian fee

The Cell has engaged the services of Northern Trust (Guernsey) Limited to provide custodian services. The Custodian is entitled to the payment of a fee (the "Custodian fee") chargeable on a sliding scale in respect of all Share Classes, as follows, subject to a minimum of USD8,000 per annum.

| Fee - % of NAV per annum | <u>Cell NAV</u> |
|--------------------------|------------------------|
| 0.05% | Up to USD30m |
| 0.04% | From USD30m to USD60m |
| 0.03% | From USD60m to USD100m |
| 0.02% | Over USD100m |



Annual Report and Audited Financial Statements for the year ended 30 June 2024

Notes to the Financial Statements

13. Related-party transactions (continued)

13.5 Custodian fee (continued)

Custodian fee charged during the year and accrued at year end:

| | 2024 | 2023 |
|-------------------------|------------|------------|
| | <u>USD</u> | <u>USD</u> |
| Charged during the year | 10,647 | 9,601 |
| Accrued at year end | 539 | 1,643 |

13.6 Distribution Partner fee

The Cell has appointed Vickers & Peters Financial Planning (Pty) Limited as distribution partner to promote and market the Cell. The Distribution Partner will not be paid a fee.

13.7 Board of Directors' remuneration

The Directors are entitled, effective from 7 August 2023, a fee of USD10,000 per annum (the "Directors' fee"). In addition, the Directors shall be entitled to be repaid for all reasonable out of pocket expenses properly incurred by them in the performance of their duties to the Cell. Such fees and expenses shall be paid out of the assets of the Cell alone and not from the cellular assets of other Cell of the Company or assets of the Company itself.

Previously up until 6 August 2023, the Directors had waived their right to a fee.

Directors' fee charged during the year and accrued at year end:

| | 2024 <u>USD</u> | 2023 <u>USD</u> |
|-------------------------|--------------------|--------------------|
| Charged during the year | 10,000 | |
| Accrued at year end | 10,000 | |

14. Ultimate controlling party

In the opinion of the Directors, on the basis of the shareholdings advised to them, the Cell has no ultimate controlling party.

15. Reconciliation of published valuation to financial statements

| | USD | <u>USD</u> |
|--|------------|------------|
| Net assets attributable to holders of participating redeemable shares | | |
| per financial statements | 20,702,023 | 18,983,617 |
| Adjustments: | | |
| Adjustment in value of financial assets at fair value through profit or loss | 7,540 | (11,587) |
| Adjustment in accruals | (1,121) | _ |
| Net assets attributable to holders of participating redeemable shares | | _ |
| per published valuation | 20,708,442 | 18,972,030 |
| | | |
| NAV per Class A share per published valuation | 1.32 | 1.22 |
| NAV per Class B share per published valuation | 1.24 | 1.16 |
| | | |
| NAV per Class A share per financial statements | 1.32 | 1.22 |
| NAV per Class B share per financial statements | 1.24 | 1.16 |
| | | |

2023

2024



Annual Report and Audited Financial Statements for the year ended 30 June 2024

Notes to the Financial Statements

16. Subsequent events

These financial statements were approved for issuance by the Board on 2 December 2024. Subsequent events have been evaluated until this date.

No significant subsequent events have occurred in respect of the Cell that are considered material to the understanding of these audited financial statements.