Momentum Mutual Fund ICC Limited

momentum

Caleo Global Flexible Fund - Class A USD

Fund data for the month ending 31 December 2024

Fund details1

Manager:	Investment manager:		Sub-investment manager:	Distribution partner:
Momentum Wealth International Limited	Momentum Global Investmen	nt Management	Caleo Capital (Pty) Limited	Caleo Capital (Pty) Limited
Custodian:	Income distribution:		ISIN:	Initial fee:
Northern Trust (Guernsey) Limited	Accumulating, income receiv	ed is not distributed	GG00B97L2C47	None
Inception date:	Investment timeframe:	Currency:	Minimum subscription:	Distribution partner fee:
15 May 2013	5 years +	USD	USD 7,500	None
Valuation point:	Subscriptions / redemptions:		ASISA sector:	Financial year-end TER ² :
11:00pm (Guernsey time) on the relevant Dealing Day	Daily		Fund of funds	1.80%
Benchmark ³ :	Fund size:		Price per share (as at 31 December 2024):	TER ² :
Morningstar EAA USD Flexible Allocation	USD 56.9 million		USD 1.5310	1.83%

The application form to subscribe must be completed and received by the Administrator by no later than 12:00 noon (Guernsey time) one Business Day before the relevant Dealing Day, with cleared funds to be received by no later than 12:00 noon (Guernsey time) on the relevant Dealing Day.

Written notice to redeem must be received by the Administrator by no later than 12:00 noon (Guernsey time) one Business Day before the relevant Dealing Day.

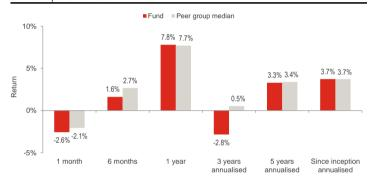
Up to date Fund prices per share are available on www.morningstar.co.za or upon request from the Manager or Administrator.

Investment objective

The primary objective of the Fund is capital appreciation in real terms over the investment horizon. The Fund is ideally suited to investors with a moderate to aggressive risk tolerance (measured in the base currency of the Fund) over an investment cycle of five years or longer. The diversified portfolio invests into a wide range of asset classes including cash, fixed income, equities, property and commodities. As this portfolio is global in nature, exposure will be taken in a wide range of currencies and markets.



Probability of a capital loss or negative return in any 12-month period Fund performance





Cumulative returns



Sources: Morningstar, Momentum Global Investment Management Limited, Northern Trust International Fund Administration Services (Guernsey) Limited. Past performance is not indicative of future returns. The Fund performance is calculated on a total return basis, net of all fees and in US dollar terms. NAV to NAV figures have been used for the performance calculations. The performance is calculated for the Fund. The individual investor performance may differ, as a result of various factors, including the actual investment date. Investment performance calculations are available for verification upon request. Annualised returns are period returns re-scaled to a period of 1 year. This allows investors to compare returns of different assets that they have owned for different lengths of time. Actual annual figures are available to investors upon request. Current peer group: Morningstar EAA USD Flexible Allocation. The peer group prior to July 2015 was Morningstar EAA USD Moderate Allocation.

Top holdings

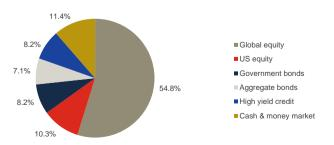
Holdings	Asset type	Weight
iShares MSCI World ETF	Equity	20.0%
MiPlan Global Macro	Equity	17.9%
Dodge & Cox Worldwide Global Stock	Equity	11.9%
JPMorgan Ultra-Short Income ETF	Money Market	11.3%
SphereInvest Global Credit Strategies	Fixed Income	8.2%
PIMCO Active Bond ETF	Fixed Income	7.1%
Schwab US Dividend Equity ETF	Equity	5.3%
Fundsmith Equity	Equity	5.0%
Vanguard Short-Term Bond Index ETF	Fixed Income	4.3%
iShares Global Government Bond	Fixed Income	3.9%

Investment statistics (since inception)

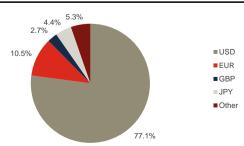
Current month return:	-2.6%	
Cumulative return:	53.1%	
Annualised return:	3.7%	
Annualised volatility:	10.9%	
Highest annual return:	35.5%	(Apr 2020 - Mar 2021)
Lowest annual return:	-26.3%	(Oct 2021 - Sep 2022)

Source: Momentum Global Investment Management Limited, Northern Trust International Fund Administration Services (Guernsev) Limited,

Current asset allocation⁴



Currency allocation



Source: Momentum Global Investment Management Limited, Northern Trust International Fund Administration Services (Guernsey) Limited.

†Performance figures, between 27.04.21 and 06.02.22, are those of the Fund operated under SA Alpha PCC Limited with ISIN GG00BNNLX786. The Fund was managed according to a similar investment mandate, objective and strategy by Caleo Capital (Pty) Limited. The Fund transitioned to SA Alpha PCC Limited on 27.04.21 and returned to Momentum Mutual Fund ICC Limited on 07.02.22. ¹Please refer to the fund supplement and scheme particulars for a detailed description of fees and fund facts. ²The Total Expense Ratios (TERs) are the percentages of the net asset value of the class of the Financial Product incurred as expenses relating to the administration of the Financial Product. A higher TER does not necessarily imply a poor return, nor does a low TER imply a good return. A current TER may not necessarily be an accurate indication of future TERs. The TER to 30.09.24 is based on data for the period from 30.09.23 to 30.09.24 and the financial year-end TER is based on data for the financial year-end to 30.06.24. Cost ratios are calculated using historical actual and/or estimated data and are provided solely as an indication/guide as to the annual expenses/costs that could be incurred. These ratios do not represent any current/actual charges or fees. Prior to 01.02.20 the benchmark for the performance comparison provided in this document comprised. 60% MSCI AC World, 40% ICE BofAML Global Broad Market. *Current asset allocation figures reflect the strategy classification of the collective investment schemes (or similar schemes) held by the Fund and do not look through to the underlying holdings of such schemes



Market commentary

As 2024 came to a close, the US equity market faced a challenging December but still posted impressive gains for the year. Solid consumer spending and a strong jobs market helped fuel a series of alltime highs, with major indices reaching significant milestones. In its final meeting of 2024, the US Federal Reserve (Fed) lowered rates, but Fed Chair Jerome Powell indicated that only two more 25 basis point cuts are expected in 2025, while warning that inflation might remain stubbornly high.

The S&P 500 ended the month down 2 40%

In the UK, equities delivered returns of 9.5% in 2024, slightly outperforming their European peers as the economy rebounded from the 2023 lows in a cyclical recovery initially driven by post-election optimism. However, the momentum was tempered by the autumn budget, which introduced steeper-than-expected tax increases, including a rise in national insurance taxes on employment that significantly dampened business confidence

Surveys in the final months of the year pointed to reduced hiring and heightened price pressures, leaving the Bank of England navigating the challenging task of balancing support for a slowing economy with controlling inflation. This uncertainty was reflected in the equity market, where the blue-chip FTSE 100 reversed November's gains to close December 1.3% lower, ending the fourth quarter down 0.8% but up 5.7% for the year. Meanwhile, inflationary pressures resurfaced, with November's headline inflation rising to 2.6% (the highest in eight months) up from October's 2.3%, while core inflation climbed to 3.5% YoY from 3.3% in October, further complicating the Bank's policy outlook.

FTSF 100 TR finished the month 1.3% lower

Equities in the Eurozone struggled towards the year-end, hit by concerns over high valuations and potential tariffs under US President Trump. The England Central Bank cut rates to 3.0% in December as economic momentum faltered, with the manufacturing sector hurt by high energy costs, regulations, and competition from China. Political instability in France and Germany added to the pressure. Due to limited AI exposure, European stocks underperformed, ending the year with just an 8.1% return amid stronger global market performance.

Emerging market stocks outperformed their developed market peers in December, with the MSCI EM up 2.31% for the month. However, for the full year, Emerging market stocks lagged developed markets, with an 8% annual gain. Chinese equities played a key role in EM's December outperformance, driven by ongoing government measures to stimulate sluggish economic gro

Emerging Markets (MSCI EM 50 NR) ended the month up 2.31%.

The Caleo Global Flexible fund ended the month down -2.56%.

Source: Caleo Capital (Pty) Limited, Market Pulse, TradingEconomics, Bloomberg Finance LP, ShareData, Morningstar, Investing.com, StatsSA, JPMorgan, Anchor Capital.

Fees applicable to Class A participating shares

Management, investment management and administration fee	Sub-investment management fee	Other applicable fees
0.35% per annum subject to a minimum of USD 40,000 per annum The Manager shall settle the fees of the Administrator and the Investment Manager on behalf of the Fund from the proceeds of the Management Fee. Performance fees are not applicable to this Fund	0.85% per annum	Custody fees: Up to USD 30m 0.05% From USD 30m to USD 60m 0.04% From USD 60m to USD 100m 0.03% Over USD 100m 0.02% subject to a minimum of USD 8,000 per annum. Distribution fees: 0.00% Directors' fees: USD 10,000 per annum

Risk warnings and important notes

Collective investments are generally medium to long-term investments. The value of units may go down as well as up and past performance is not necessarily a guide to the future.

Collective investments are traded at ruling prices. Commission and incentives may be paid and, if so, would be included in the overall costs. All performance is calculated on a total return basis, after deduction of all fees and commissions and in US dollar terms. Forward pricing is used.

The Fund invests in other collective investments, which levy their own charges. This could result in a higher fee structure for the Fund.

Fluctuations in the value of the underlying funds, the income from them and changes in interest rates mean that the value of the Fund and any income arising from it may fall, as well as rise, and is not guaranteed.

Deductions of charges and expenses mean that you may not get back the amount you invested.

The fees charged within the Fund and by the managers of the underlying funds are not guaranteed and may change in the future.

Higher risk investments may be subject to sudden and larger falls in value in comparison to other investments. Higher risk investments include, but are not limited to, investments in smaller companies, even in developed markets, investments in emerging markets or single country debt or equity funds and investments in high yield or non-investment grade debt.

Notwithstanding ongoing monitoring of the underlying funds within the Fund, there can be no assurance that the performance of the funds will achieve their stated objectives.

The Fund will contain shares or units in underlying funds that invest internationally. The value of an investor's investment and the income arising from it will therefore be subject to exchange rate fluctuations.

Foreign securities may have additional material risks, depending on the specific risks affecting that country, such as: potential constraints on liquidity and the repatriation of funds; macroeconomic risks; political risks; foreign exchange risks; tax risks; settlement risks; and potential limitations on the availability of market information.

The Fund may contain shares or units in underlying funds that do not permit dealing every day. Investments in such funds will only be realisable on their dealing days. It is not possible to assess the

No borrowing will be undertaken by the Fund except for the purpose of meeting short term liquidity requirements. Borrowings will not exceed 10% of the net asset value of the Fund. For such purpose, the securities of the Fund may be pledged. No scrip borrowing will be allowed. The Cell is not permitted to enter into any form of borrowing or loan arrangement with other cells of the Company nor other collective investment schemes of the Manager. While derivative instruments may be used for hedging purposes, the risk remains that the relevant instrument may not necessarily fully correlate to the investments in the Fund and accordingly not fully

reflect changes in the value of the investment, giving rise to potential net losses.

Forward contracts are neither traded on exchanges nor standardised. Principals dealing in these markets are also not required to make markets in the currencies they trade, with the result that these

markets may experience periods of illiquidity. Banks and dealers will normally act as principals and usually each transaction is negotiated on an individual basis. The Manager has the right to close the Fund to new investors, in order to manage it more efficiently, in accordance with its mandate.

Investment in the Fund may not be suitable for all investors. Investors should obtain advice from their financial adviser before proceeding with an investment.

Investors are reminded that any forecasts and/or commentary included in this MDD are not guaranteed to occur, and merely reflect the interpretation of the public information and propriety research available to the Investment Manager at a particular point in time.

This report should be read in conjunction with the prospectus of Momentum Mutual Fund ICC Limited and the supplement, in which all the current fees and fund facts are disclosed. Copies of these scheme particulars, including the Prospectus, Fund Supplement, and the annual accounts of the Scheme, which provide additional information, are available, free of charge, upon request from Momentum Wealth International Limited, La Plaiderie House, La Plaiderie, St Peter Port, Guernsey, GY1 1WF, Telephone 0044 1481 735480, or from our website www.momentum.co.gg. A schedule of similarities and differences is also available to South African investors and can be found on our website www.momentum.co.gg.

This report should not be construed as an investment advertisement, or investment advice or guidance or proposal or recommendation in any form whatsoever, whether relating to the Fund or its underlying investments. It is for information purposes only and has been prepared and is made available for the benefit of the investors in the Fund.

While all care has been taken by the Investment Manager in the preparation of the information contained in this report, neither the Manager nor Investment Manager make any representations or give any warranties as to the correctness, accuracy or completeness of the information, nor does either the Manager or Investment Manager assume liability or responsibility for any losses arising from errors or omissions in the information.

Momentum Mutual Fund ICC Limited is an incorporated cell company governed by the provisions of the Companies (Guernsey) Law 2008 as amended. Prior to its incorporation as an incorporated cell company on 19 January 2007, it was registered as a protected cell company on 20 February 2006. It is authorised, as an open-ended collective investment scheme of Class B by the Guernsey Financial Services Commission under the Protection of Investors (Bailiwick of Guernsey) Law 2020. In giving this authorisation the Guernsey Financial Services Commission do not vouch for the financial soundness of Momentum Mutual Fund ICC Limited or for the correctness of any of the statements made or opinions expressed with regard to it.

Caleo Global Flexible Fund IC Limited is a registered incorporated cell of Momentum Mutual Fund ICC Limited, with registered number 56161.

Momentum Wealth International Limited (MWIL) is the Fund Manager, licensed by the Guernsey Financial Services Commission, with its registered office at La Plaiderie House, La Plaiderie, St Peter Port, Guernsey, GY1 1WF. MWIL is an authorised financial services provider in terms of the Financial Advisory and Intermediary Services Act No. 37 of 2002 in South Africa. Momentum Wealth International Limited is a full member of the Association for Savings and Investments SA (ASISA).

Momentum Collective Investments (RF) (Pty) Ltd a South African company Registration No. 1987/004287/07, with its registered office at 268 West Avenue, Centurion, 0157, South Africa, has been appointed by the Manager as the Representative Office for the fund. Share call number 0860 111 899 Telephone +27 (0) 12 675 3002 Facsimile +27 (0) 12 675 3889.

Momentum Collective Investments (RF) (Pty) Ltd is an authorised manager of collective investment schemes in terms of the Collective Investment Schemes Control Act, No 45 of 2002.

Northern Trust International Fund Administration Services (Guernsey) Limited is the Fund Administrator, licensed by the Guernsey Financial Services Commission, with its registered office at PO Box

Momentum Global Investment Management Limited (MGIM) is the appointed Investment Manager of the fund and is authorised and regulated by the UK Financial Conduct Authority, with its registered address at The Rex Building, 62 Queen Street, London EC4R 1EB. MGIM is exempt from the requirements of section 7(1) of the Financial Advisory and Intermediary Services Act 37 of 2002 (FAIS) in South Africa, in terms of the FSCA FAIS Notice 141 of 2021 (published 15 December 2021). For complaints relating to MGIM's financial services, please contact DistributionServices@momentum.co.uk. Caleo Capital (Pty) Limited, a South African registered company, is the appointed Sub-Investment Manager and Distribution Partner of the fund, with its registered office at Atlantic House, Glenhove Square, 71 4th Street, Houghton, South Africa, 2198.

Northern Trust (Guernsey) Limited is the Custodian, licensed by the Guernsey Financial Services Commission, with its registered office at PO Box 71, Trafalgar Court, Les Banques, St Peter Port, Guernsey, GY1 3DA.

Momentum Wealth International Limited retains full legal responsibility for the Fund.

Momentum Wealth International Limited does not provide any guarantee, either with respect to the capital or the return of the Fund.

This report may not be circulated or copied where it may constitute an infringement of any local laws or regulations. This report is for the sole use of the intended recipient and may not be reproduced or circulated without the prior written approval of the Manager.